

POWER AMPLIFIER SUPPORT COMPONENTS

APPLICATION NOTE PB58

HTTP://WWW.APEXMICROTECH.COM (800) 546-APEX (800) 546-2739

EVALUATION KIT

EK50 is an easy to use engineering platform for prototype evaluation. Provided items include: PC board, socket, thermal washers and heatsink rated at 0.2°C/W. Amplifiers are sold separately.

HEATSINKS


The following heatsinks are mechanically compatible with this amplifier. Thermal ratings are for optimum mounting in free air.




HS01 11.6°C/W




HS02 4.5°C/W



HS03 1.7°C/W



HS04 0.95°C/W



HS05 0.85°C/W

1



HS09 11.7°C/W



HS11 0.68°C/W

With liquid cooling the HS11 thermal rating can be reduced to .1°C/W.



HS13 1.48°C/W




HS14 2°C/W

CAGE JACKS



MS02




Part number MS02 consists of a package of 8 cage jacks. These are mounted directly in a print circuit board. Use a spacer between the PCB and the heatsink to avoid short circuits.

SOCKET



MS03 THERMAL WASHER



TW03

NOTES:

- 1. Base material is aluminum, 0.002" thick. Do not allow the washer to touch pins of the amplifier.
- 2. For optimum thermal transfer, avoid abrasive handling of washers which can damage their 0.5mil thick layer of thermal compound with which each side is coated.
- 3. The dry thermal compound will flow filling header to heatsink voids as soon as the material reached 60°C.
- 4. Do not store unused thermal washers above 40°C.
- 5. A new washer must be used for each mounting.
- 6. Part number TW03 consists of a package of 10 washers.
- 7. Thermal resistance is 0.1°C/W.